# Age, Growth, Mortality and Reproduction of the Chub Mackerel (*Scomber japonicus* Houttuyn, 1782) from Saros Bay (Northern Aegean Sea, Turkey)

## Özgür Cengiz<sup>1,\*</sup>

<sup>1</sup> Canakkale Onsekiz Mart University, Faculty of Fisheries, Çanakkale, Turkey.

* Corresponding Author: Tel.: ; Fax: ;	Received 12 June 2012
E-mail: ozgurcengiz17@gmail.com	Accepted 11 October 2012

#### Abstract

Age, growth, mortality and reproduction of the chub mackerel (*Scomber japonicus* Houttuyn, 1782) were determined using specimens collected from Saros Bay between January 2009 and December 2009. The length-weight relationship was calculated as  $W=0.00661TL^{3.12}$  for females,  $W=0.00691TL^{3.08}$  for males and  $W=0.0066TL^{3.10}$  for all samples. Growth parameters of the populations were  $L_{\infty}=37.3$  cm, k=0.22 year<sup>-1</sup>,  $t_0=-1.93$  year for females;  $L_{\infty}=41.4$  cm, k=0.17 year<sup>-1</sup>,  $t_0=-2.37$  year for males and  $L_{\infty}=39.0$  cm, k=0.20 year<sup>-1</sup>,  $t_0=-2.13$  year for all samples. It was observed that spawning period occured between June and August. The length at first maturity was estimated as 18.0 cm for all samples. Total mortality rate (Z), natural mortality rate (M), fishing mortality rate (F) and exploitation rate (E) of the chub mackerel were 0.91 year<sup>-1</sup>, 0.34 year<sup>-1</sup>, 0.57 year<sup>-1</sup> and 0.62 year<sup>-1</sup>, respectively

## Keywords: Stock structure.

## Saroz Körfezi'ndeki (Kuzey Ege Denizi, Türkiye) Kolyoz Balığı'nın (*Scomber japonicus*, Houttuyn, 1782) Yaşı, Büyümesi, Ölüm Oranı ve Üremesi

## Özet

Kolyoz balığının (*Scomber japonicus* Houttuyn, 1782) yaş, büyüme, ölüm oranı ve üreme zamanı, Ocak 2009 ve Aralık 2009 tarihleri arasında Saros Körfezi'nden toplanan bireylerle saptanmıştır. Boy-ağırlık ilişkisi dişiler için  $W=0,0061TL^{3,12}$ , erkekler için  $W=0,00691TL^{3,08}$  ve tüm bireyler için  $W=0,0066TL^{3,10}$  olarak hesaplanmıştır. Büyüme parametreleri dişiler için  $L_{\infty}=37,3$  cm, k=0,22 yıl<sup>-1</sup>,  $t_0=-1,93$  yıl, erkekler için  $L_{\infty}=41,4$  cm, k=0,17 yıl<sup>-1</sup>,  $t_0=-2,37$  yıl ve tüm bireyler için  $L_{\infty}=39,0$  cm, k=0,20 yıl<sup>-1</sup>,  $t_0=-2,13$  yıl şeklinde tahmin edilmiştir. Üreme zamanı'nın Haziran ve Ağustos ayları arasında olduğu gözlemlenmiştir. Tüm bireyler için ilk üreme boyu 18.0 cm olarak bulunmuştur. Kolyoz balığının toplam ölüm oranı (Z), doğal ölüm oranı (M), balıkçılıktan kaynaklanan ölüm oranı (F) ve sömürülme oran (E), sırasıyla, 0,91 yıl<sup>-1</sup>, 0,34 yıl<sup>-1</sup>, 0,57 yıl<sup>-1</sup> ve 0,62 yıl<sup>-1</sup>'dir.

Anahtar Kelimeler: Stok yapısı, Kuzey Ege Denizi, Türkiye, kolyoz balığı.

## Introduction

The chub mackerel, *Scomber japonicus* (Houttuyn, 1782), is a cosmopolitan middle-sized species inhabiting in the temperate and warm transition waters of the Atlantic, Indian and Pacific oceans, and the Mediterranean Sea. It is a schooling and highly migratory species over the continental shelf, distributed from the surface down to 300 m depth (Collette and Nauen, 1983).

Owing to its worldwide commercial importance, there are numereous studies on length-weight relationship (Petrakis and Stergiou, 1995; Gonçalves et al., 1997; Moutopoulos and Stergiou, 2002; Santos et al., 2002; Mendes et al., 2004; Sinovčić et al., 2004; Karakulak et al., 2006; Özaydın and Taşkavak, 2006; İşmen et al., 2007), age - growth and reproduction (Fitch, 1951; Knag and Parish, 1973; Krivospitchenko, 1979; Mužinić, 1979; Westhaus-Ekau and Ekau,1982; Serra, 1983; Martins and Serrano-Gordo, 1984; Mendo, 1984; Seckendorff and Zavala-Camin, 1985; Aguayo and Steffens, 1986; Dawson, 1986; Perrotta, 1992; Lorenzo, 1992; Lorenzo et al., 1995; Gluyas-Millán and Quiñonez-Velázquez, 1997; Kiparissis et al., 2000; Carvalho et al., 2002; Perrotta et al., 2005; Gang et al., 2008;

<sup>©</sup> Published by Central Fisheries Research Institute (CFRI) Trabzon, Turkey in cooperation with Japan International Cooperation Agency (JICA), Japan

Hwang *et al.*, 2008; Yukami *et al.*, 2009; Cikeš Keč and Zorica, 2012) and feeding habit (Castro, 1993; Castro and Del Pino, 1995).

Concerning Turkish waters, information about age, growth and reproduction of species come from Marmara Sea (Tuggac, 1957), Black Sea (Atli, 1959) and Izmir Bay (Bayhan, 2007). Sever *et al.* (2006) investigated the diet composition of juvenile chub mackerel in Izmir Bay, while Ergüden *et al.* (2009) made the morphometric and meristic analyses of *S. japonicus* from Black, Marmara, Aegean, and Mediterranean Seas and Özekinci *et al.* (2009) observed the hermaphroditism of chub mackerel in the Dardanelles.

A major proportion of *S. japonicus* catch in the Mediterranean and Black Seas is taken by Turkey, but its catch has drastically decreased in the last few years from an annual catch of 10,200 tonnes (t) during 1,999 to 1,500 t during 2002 (Sever *et al.*, 2006). Total catches were averagely 2,004 t in 2,010 (TUIK, 2011).

Although Saros Bay had been closed to bottom trawl fishery since 2000, fishery is open to other fishing gears. There is no industry in the area surrounding the Bay and main source of fresh water and sediments to the Bay are Meriç River in the northwest and Kavak Creek in the east. (Sarı and Çağatay, 2001). This study provides preliminary information on age, growth, sex ratio, mortality, reproduction and the length at first maturity of *S. japonicus* for area and compares these results with those of the relevant studies and recommends the precautions necessary in order to maintain the sustainability of stock.

## **Materials and Methods**

Samples were collected randomly, monthly, between January 2009 and December 2009 by

handlines, gill nets and purse seines at depths ranging from 0 m to 50 m in Saros Bay (Figure 1).

Specimens were measured to the nearest 1 mm (total length, TL) and weighed to the nearest 0.01 g (total weight, W). The chi-square  $(X^2)$  test was used to determine differences in the sex ratio. Student's *t*-test was used to analyze differences in the mean total lengths and total weights of the sexes. Length-weight relationships were calculated by applying an exponential regression equation  $W=aL^b$ , where W is the weight (g), L is the total length (cm), and a and b are constants (Ricker, 1973).

Age was determined by the sagittal otoliths with three independent researchers results for a given otolith were accepted only when two researchers agreed. Otoliths were analyzed as whole, using a stereoscopic zoom microscope under reflected light against a black background filled with the water. Opaque and transparent zones were counted; one opaque zone together with one transparent zone was assumed to be an age mark.

The von Bertalanffy growth parameters were calculated according to  $L_t = L_{\infty} [1 - e^{-k (t - to)}]$  for TL, where  $L_t$  is length of fish (cm) at age t,  $L_{\infty}$  is the asymptotic fish length (cm), t is the fish age (year),  $t_0$  is the hypothetical time at which the length of fish is zero and k is the growth coefficient (year<sup>-1</sup>) (Sparre and Venema, 1992). To compare the growth parameters obtained in this study with those reported by other authors for the same species, as growth performance index (Pauly and Munro, 1984)  $(\Phi'=\log(k)+2\log(L_{\infty})$  was used.

Total mortality rate (Z) was estimated from linearized catch curve based on age composition data (Sparre and Venema, 1992). Natural mortality rate (M) was computed from Pauly (1980)'s multiple regression formula: M= $0.8*\exp(-0.0152-0.279*$ ln $L_{\infty}+0.6543*$ ln K+0.463\*ln T), where  $L_{\infty}$  and K are the parameters obtained from the von Bertalanffy

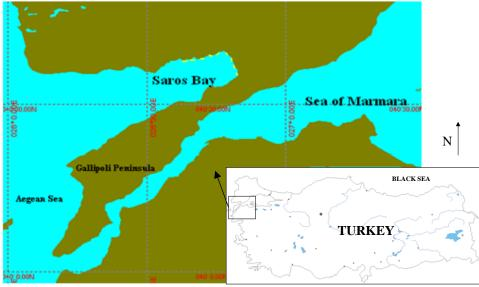


Figure 1. Study area.

growth equation and  $T^{\circ}C$  is the annual mean water temperature at the study locality. Fishing mortality rate (F) was estimated from F=Z–M, and the exploitation rate (E) from E=F/Z.

Sex and maturity stages were determined macroscopically and gonads were weighed to an accuracy of 0.01 g. Maturity stage was assessed according to Gunderson's (1993) scale: stage I immature, stage II resting, stage III developing, stage IV ripe, and stage V spent. The spawning period was determined by analysing, monthly, the changes of the gonadosomatic index (GSI) using the equation GSI=[Wg/(W-Wg)]\*100, where Wg is the gonad weight (g) and W is the total weight (g) of fish (Ricker, 1975).

To estimate the length at first maturity, logistic function was fitted to the proportion of the mature individuals by size class using non-linear regression. The function used for calculating length at first maturity was  $P=1/\{1+\exp[-r(L-L_m)]\}$ , where *P* is the proportion mature in each size class, *r* (-*b* slope) is a parameter controlling the slope of the curve and  $L_m$  is the size at 50% maturity.  $L_m=a/r$ , where a is the intercept (Saila *et al.*, 1988).

## Results

A total of 452 individuals were collected randomly, monthly, between January 2009 and December 2009 by handlines, gill nets and purse seines in Saros Bay. The otoliths of 432 individuals were successfully extracted and they were analyzed for age determination by three independent researchers. Agreement was achieved for 402 (93%) otoliths. The remaining 30 (7%) of otoliths were rejected due to disagrement between researchers or because the otoliths were impossible to analyze. For this reason, the other individuals were not further considered.

Among the 402 examined specimens, 218 were females and 184 were males. The sex ratio was calculated as 1:0.84 (F:M). The chi-square test showed that there was a significant difference in the sex ratio as 0.5:0.5. The mean total length and total weight of females were  $22.9\pm0.24$  (13.8-31.1 cm), 115.87±3.76 (21.17-314.70 g), males were  $21.8\pm0.24$  (15.1-30.8 cm), 99.89±3.55 (25.27-272.23 g) and those of combined sexes were  $22.4\pm017$  (13.8-31.1 cm), 108.58±2.67 (21.17-314.70 g). No significant difference was statistically found between mean total lengths and total weights of sexes (P>0.05).

The length-weight relationship was estimated as  $W=0.0061TL^{3.12}$  $(r^2=0.97)$ females; for  $W=0.0069TL^{3.08}$  $(r^2 = 0.96)$ males for and  $W=0.0066TL^{3.10}$  (r<sup>2</sup>=0.96) for all samples (Figure 2). While the *b*-values and *t*-test results indicated positive allometric growth for females and all samples, there was isometric growth for males. The b-values showed no significant difference for both females and all samples (P>0.05).

Age distribution ranged from I to V years. Year class II (42.0%) was dominant, followed by year classes I (26.4%), III (20.6%), IV (8.3%) and V (2.7%) (Table 1).

Gonad development was observed by using the the gonadosomatic index (GSI%). The spawning period of chub mackerel occurred between April and August with a peak in June (Figure 3). Thus, 1 June was considered as the birth day to compute the parameters with von Bertalanffy growth equation.

The length at first maturity was estimated as 18.0 cm (TL) for all samples (Figure 4).

The von Bertalanffy growth parameters were computed as  $L_{\infty}$ =37.3 cm, k=0.22 year<sup>-1</sup>,  $t_0$ =-1.93 year for females;  $L_{\infty}$ =41.4 cm, k=0.17 year<sup>-1</sup>,  $t_0$ =-2.37 year for males;  $L_{\infty}$ =39.0 cm, k=0.20 year<sup>-1</sup>,  $t_0$ =-2.13 for all samples. The growth performance index ( $\Phi$ ') was found to be 2.49, 2.46 and 2.48 for females, males and all samples, respectively (Figure 5).

Total mortality rate (Z) for all samples was 0.91 year<sup>-1</sup> (Figure 6). The annual water temperature mean in the study locality was 14.1°C. Thus, natural mortality rate (M) was estimated as 0.34 year<sup>-1</sup>. Fishing mortality rate (F) was found to be 0.57 year<sup>-1</sup>. The exploitation rate(E) was calculated as 0.62 year<sup>-1</sup>.

## Discussion

Some of available studies on length-weight relationship and length range of *S. japonius* from different localities are shown in Table 2. İşmen *et al.* (2007) suggested that the size selectivity of the sampling gear may affect the weight-length relationships. Besides, these relationships could be attributed to the combination of one or more factors, such as preservation techniques area, season, gonad maturity, habitat, health, degree of stomach fullness, length range, sex (Baganel and Tesch, 1978).

The probable reasons of variations in length range between different localites may be related to used different sampling gears (beach seine, gill net, longline etc.), samples collected from different areas and depths (Soykan *et al.*, 2010) and the selectivity of sampling gears (İlkyaz *et al.*, 2010).

The mean lengths at ages of *S. japonicus* presented by various authors are displayed in Table 3. Maxim *et al.* (1990) observed as 10 years-old in north-west Africa. Watanabe (1970) noted that the oldest fish caught was 11 years-old in Japan. Perrotta and Pertierra (1993) found that the oldest fish caught off the waters of Argentina was 12 years-old. The oldest fish caught in Canary Islands was 13 years-old (Lorenzo *et al.*, 1995). Krivospitchenko (1980) reported the maximum age as 18 years in Sahara. In this connection, the growth of fish is associated with the environmental conditions and fishing efforts (Weatherley and Gill, 1987).

Comparasion of growth parameters and growth performance indexes obtained from previous studies for *S. japonicus* are summarized in Table 4. In

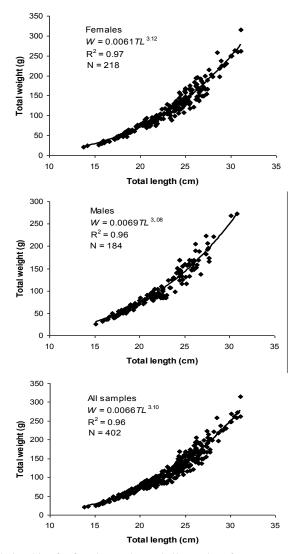


Figure 2. The length-weight relationships for females, males and all samples of S. japonicus from Saros Bay.

general, the differences in length at age and growth parameters between different localities could be related to differences in length at first maturity (Champagnat, 1983), diet and water temperature (Santic *et al.*, 2002), selectivity of fishing gear (Ricker, 1969; Potts *et al.*, 1998), incorrect age interpretation (Matić-Skoko *et al.*, 2007), combination of sampling (sampling gear used, sample size and length ranges of samples examined), geographical differences and ageing methodology used (Monterio *et al.*, 2006).

Although Gordoa and Balbina (1997) stated that a species which remains in the same habitats during its life could maintain the same growth rate, Avşar (1995) proposed that the reason for differences in growth parameters computed from data gathered at different periods from the same locality could be attributed to interannual variations in average length with age. The *t*-test showed no significant differences between growth performance indexes in the other localities (P>0.05).

Results of earlier studies concerning mortality rates of chub mackerel in different localities are represented in Table 5. In this study, the high exploitation rate (E) indicated that chub mackerel in Saros Bay is heavily exploited. It is quite possible this case arises from the intensive fishing activities of purse seine vessels in area.

The discrepancies between the mortality rates from different localities can probably be attributed to various factors such as different ecological conditions and intensive fishing activities between the localities and unequal precision of employed various methods (Joksimović *et al.*, 2009)

Some of the results in previous studies about spawning period and length at first maturity of *S. japonicus* in different localities are given in Table 6.

Length class			Age			Total	Esmals-	Maler
(cm)	Ι	Π	III	IV	V	- Total	Females	Males
13.0-14.0	1	-	-	-	-	1	1	-
14.1-15.0	1	-	-	-	-	1	1	-
15.1-16.0	8	-	-	-	-	8	5	3
16.1-17.0	8	-	-	-	-	8	3	5
17.1-18.0	27	3	-	-	-	30	11	19
18.1-19.0	31	8	-	-	-	39	20	19
19.1-20.0	19	7	-	-	-	26	10	16
20.1-21.0	6	22	-	-	-	28	18	10
21.1-22.0	5	55	-	-	-	60	27	33
22.1-23.0	-	29	-	-	-	29	11	18
23.1-24.0	-	17	10	-	-	27	20	7
24.1-25.0	-	23	27	-	-	50	30	20
25.1-26.0	-	4	28	-	-	32	16	16
26.1-27.0	-	1	18	12	-	31	23	8
27.1-28.0	-	-	_	14	1	15	8	7
28.1-29.0	-	-	-	5	1	6	5	1
29.1-30.0	-	-	-	2	2	4	4	-
30.1-31.0	-	-	-	-	5	5	3	2
31.1-32.0	-	-	-	-	2	2	2	-
Total								
N	106	169	83	33	11	402	-	-
Mean	18.3	22.1	25.2	27.5	30.1	22.4	-	-
Min.	13.8	17.7	23.1	26.1	27.4	13.8	-	-
Max.	21.7	26.3	26.8	29.5	31.1	31.1	-	-
S.E.	0.15	0.14	0.10	0.15	0.32	0.17	-	-
%	26.4	42.0	20.6	8.3	2.7	100.0	-	-
Females								
N	51	81	52	26	8	-	218	-
Mean	18.1	22.2	25.1	27.4	30.3	-	22.9	-
Min.	13.8	18.1	23.1	26.1	29.0	-	13.8	-
Max.	21.4	25.6	26.5	29.5	31.1	-	31.1	-
S.E.	0.23	0.18	0.13	0.19	0.24	-	0.24	_
%	23.4	37.1	23.9	11.9	3.7	-	100.0	-
Males								
N	55	88	31	7	3	_	-	184
Mean	18.4	21.9	25.3	27.7	29.4	_	-	21.8
Min.	15.1	17.7	23.6	27.4	27.4	_	_	15.1
Max.	21.7	26.3	26.8	28.2	30.8	_	_	30.8
S.E.	0.19	0.20	0.15	0.10	1.04	_	_	0.24
3.E. %	30.0	47.8	16.8	3.8	1.6	-	-	100.0

Table 1. Age-length key for females, males and all samples of S. japonicus from Saros Bay

N=Sample size; S.E=Standard Error; Min=Minimum; Max=Maximum

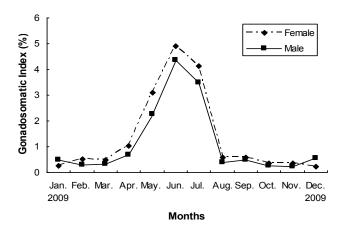


Figure 3. Monthly average GSI% values for females and males of *S. japonicus* from Saros Bay.

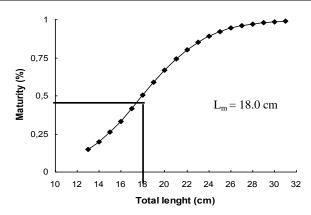


Figure 4. Sexual maturity curves for all samples of S. japonicus from Saros Bay.

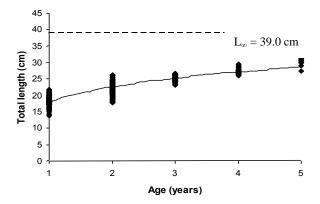


Figure 5. The von Bertalanffy growth curve for all samples of S. japonicus from Saros Bay.

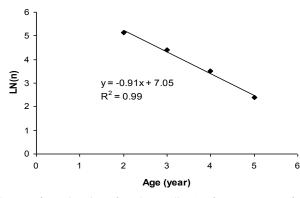


Figure 6. Age structured catch curve for estimation of total mortality (Z) for S. japonicus from Saros Bay.

Spawning periods of fish vary with respect to their species and could attributed to the ecological differences such as stagnant or running water, temperature and quality of food (Nikolsky, 1963). According to Wootton (1990), temperature appears to be the most important factor among those that may influence the reproduction of fishes.

The differences in lengths at first maturity

between different localities may related to food availability and temperature (Nikolsky, 1963; Hempel, 1965), genetic factors (Wootton, 1998) and long-term fishing pressure and selectivity (Trippel, 1995; Helser and Almeida, 1997; Jennings *et al.*, 2001) and and used different methods (Trippel and Harvey, 1991; Froese and Binohlan, 2000).

As a consequence, this study presents the first

References	Locality	Sampling Gears	Sex	LT	Ν	$L_{min}$	L <sub>max</sub>	а	b	$r^2$
Petrakis and Stergiou	South Euboikos	Beach seine-Gill net-	Σ	TL	57	18.7	29.6	1.30*10 <sup>-5</sup>	2.96	0.97
(1995)	Gulf (Greece)	Trammel net								
Gonçalves et al. (1997)	South-west coast of	Gill net-Longline-Trammel	Σ	TL	216	15.8	39.5	$2.15*10^{-6}$	3.22	0.96
	Portugal	net								
Gluyas-Millán and	Gulf of California	Purse seine	Σ	SL	1554	14.5	31.2	$1.17*10^{-6}$	3.48	0.88
Quiñonez-Velázquez			94 8	SL	1257	15.1	31.2	$2.22*10^{-6}$	3.36	0.87
(1997)			8	SL	1297	14.5	29.6	$6.68*10^{-6}$	3.58	0.89
Carvalho et al. (2002)	Azores	-	Σ	FL	349	9.0	53.0	0.0049	3.26	0.97
Moutopoulos and	Aegean Sea	Gill net-Longline	Σ	-	46	22.9	33.0	0.0008	3.70	0.94
Stergiou (2002)	(Greece)									
Santos et al. (2002)	Algarve coast	Gill net-Longline-Pound net	Σ	TL	805	15.1	47.2	0.0021	3.41	0.98
	(southern Portugal)	Trammel net-Trap-Trawl								
Mendes et al. (2004)	Portuguese west	Gill net-Trammel net	Σ	TL	323	19.5	46.4	0.002	3.44	0.96
S:	coast		2		1 (07	10.0	20.0	0.0000	2.1.4	0.01
Sinovčić et al. (2004)	Adriatic Sea	Beach seine-Purse seine	2	-	1607 647	19.6 20.1	38.8 38.2	$0.0066 \\ 0.0106$	3.14 3.00	0.91 0.82
	(Croatia)		¥ 1	-			38.2 38.4	0.0106		
Bernette et al. (2005)	NE Mediterranean		$\Sigma $ $\uparrow \uparrow \circ$ $\Sigma$	- TL	453 158	19.6 11.0	38.4 39.0		3.25	0.90
Perrotta et al. (2005)	SW Atlantic	-	Σ	TL	158 392	11.0	39.0 45.0	-	-	-
Kanalaslala et al. (2006)		Gill net-Trammel net	Σ Σ	TL	392 25	14.0	45.0 31.2	- 0.0064	- 2 10	-
Karakulak <i>et al.</i> (2006) Özevden and Taskavak	Gökceada Island	Beach seine-Bottom trawl	Σ	FL	25 129	18.1	26.0	0.0064	3.10 2.94	0.97 0.98
Özaydın and Taşkavak (2006)	Izmir Bay	Gill net-Trammel net	Z	ГL	129	12.3	20.0	0.0115	2.94	0.98
(2008) Bayhan (2007)	Izmir Bay	Purse seine	Σ	FL	520	12.5	27.2	0.0030	3.40	0.98
Baynan (2007)	iziiii bay	Fulse selle	2	FL	244	12.5	27.2	0.0030	3.40	0.98
			°+ €	FL	244 276	12.5	26.2	0.0030	3.39	0.97
İsmen et al. (2007)	Saros Bay	Bottom trawl	Σ	TL	45	12.3	20.2	0.0030	3.52	0.90
Gang <i>et al.</i> $(2007)$	East Chine-Yellow Se		Σ	FL	352	21.5	41.1	$4.26*10^{-6}$	3.20	0.97
Hwag <i>et al.</i> (2008)	Korea	Purse seine	Σ	FL	747	-		0.0012	3.69	0.97
This study	Saros Bay	Gill net-Handline-Purse	Σ	TL	402	13.8	31.1	0.0012	3.10	0.97
This study	Sulos Duy	seine		TL	218	13.8	31.1	0.0061	3.10	0.97
		senie	0 <sup>4</sup> 50	TL	184	15.0	30.8	0.0069	3.08	0.96

Table 2. Some of available studies on length-weight relationship and length range of S. japonius from different localities

LT=Length Type; TL=Total Length; FL=Fork Length; SL=Standard Length; Min and Max=Minimum and Maksimum; N=Sample size; *a* and *b* is the parameters of the relationships:  $r^2$  is the coefficient of determination.  $\Sigma$ =All samples;  $\Im$ =Females;  $\Im$ =Males

T-LL 2 TI	1 (1 )	C C	• •	4 11	•
Table 3. The mean	lengths at ages	SOLV	ianonicus	presented p	v various authors
Lable of The mean	ionguio ai ago.	5 01 0.	Juponicus	presented o	y ranous autions

<b>D</b> (	T 1'	ιπ	0	1	2	2	4	~	6	7	0	0	10	11	10	12
References	Locality	LT	0	1	2	3	4	5	6	/	8	9	10	11	12	13
Fitch (1951)*	Southern California	FL	-	27.0	30.5	32.7	35.0	37.2	37.5	37.7	37.8	-	-	-	-	-
Tuggac (1957)	Marmara Sea	TL	-	14.8	18.1	20.5	22.2	22.6	26.3	32.6	-	-	-	-	-	-
Atli (1962)	Black Sea	-	-	14.9	18.9	21.2	23.3	25.1	25.8	27.5	-	-	-	-	-	-
Knaggs and Parish (1973) <sup>*</sup>	Southern California	FL	-	27.3	30.8	33.6	35.7	37.4	38.8	39.8	40.6	-	-	-	-	-
Mendo (1984)*	Peru	FL	-	14.1	23.0	28.8	32.8	35.4	37.1	38.2	-	-	-	-	-	-
Aguayo and Steffens (1986)*	North of Chile	FL	-	15.1	19.5	23.3	26.4	29.1	31.4	33.4	-	-	-	-	-	-
Dawson (1986)*	Ecuador	FL	-	19.5	23.5	26.8	29.4	31.5	33.2	34.6	35.8	-	-	-	-	-
Perrotta (1992)	Argentine Sea	TL	16.3	18.7	30.1	33.0	36.7	37.8	40.1	41.1	42.4	42.8	44.3	-	-	-
Lorenzo et al. (1995)	Canary Islands	TL	-	19.2	25.2	29.8	33.8	35.8	39.1	41.1	48.6	50.9	52.2	53.8	55.6	56.5
Gluyas-Millán and																
Quiñonez-Velázquez (1997)	Gulf of California	FL	-	19.2	21.4	23.1	24.5	25.7	26.6	27.3	27.9	-	-	-	-	-
Carvalho <i>et al.</i> (2002)	Azores	TL	9.8	18.9	27.3	32.0	36.6	40.2	43.6	46.3	37.1	-	-	-	-	-
Demotion of al. (2005)	NE Mediterranean	TL	12.2	23.0	24.8	30.1	33.4	34.8	35.3	36.0	42.6	-	43.5	-	-	-
Perrotta et al. (2005)	SW Atlantic	TL	16.3	18.7	30.5	33.5	36.2	38.1	40.1	41.2	-	-	-	-	-	-
Bayhan (2007)	Izmir Bay	FL	-	16.2	18.9	20.4	22.4	-	-	-	-	-	-	-	-	-
This study	Saros Bay	TL	-	18.3	22.1	25.2	27.5	30.1	-	-	-	-	-	-	-	
I T-I ength Type: TI -	Total Length: EL – Eork	Leng	th *fro	um Glu	wae_N	fillán a	nd Ou	iñonez	-Veláz	anez (	1007)					

LT=Length Type; TL=Total Length; FL=Fork Length, \*from Gluyas-Millán and Quiñonez-Velázquez (1997)

data concerning the population structure of chub mackerel in Saros Bay. Minimum landing size for chub mackerel is 18.0 cm in Turkish Fishery Regulations. Although this corresponds to the length at first maturity in present study, the exploitation rate (E) showed that the species was exposed to overfishing pressure. If intensive fishing activities last, it is quite clear that the sustainability of stock will be under increased threat in the near future. Hence, fishing efforts and fishing gears of purse seine vessels must be accommodated and the selectivity studies on other fishing gears, such as handlines and gill nets, used for fishing of chub mackerel should be carried out. Besides, although this study has added to Table 4. Comparasion of growth parameters and growth performance indexes obtained from previous studies for S. japonicus

References	Locality	Sex	L∞	k	t <sub>0</sub>	$\Phi$ '
Tuggac (1957)	Marmara Sea	Σ	33.0	0.47	-	2.71
Knaggs and Parish (1973)	Southern California	Σ	43.6	0.24	-3.02	2.66
Krivospitchenko (1979)	Morocco	Σ	44.1	0.32	-0.83	2.80
Martins and Serrano-Gordo (1984)	Morocco	Σ	51.2	0.20	-1.56	2.72
Mendo (1984)	Peru	Σ	40.6	0.41	-0.05	2.83
Aguayo and Steffens (1986)	North of Chile	Σ	44.3	0.16	-1.54	2.50
Dawson (1986)	Ecuador	Σ	40.5	0.21	-2.07	2.54
Perrotta (1992)	Argentine Sea	Σ	46.0	0.28	-1.54	2.77
Lorenzo et al. (1995)	Canary Islands	Σ	49.2	0.21	-1.40	2.71
Gluyas-Millán and Quiñonez- Velázquez (1997)	Gulf of California	Σ	28.1	0.22	-3.50	2.24
Kiparissis et al. (2000)	Hellenic Seas	Σ	47.6	0.15	-2.18	2.53
-		°4 €	34.5	0.30	-1.53	2.55
		3	46.4	0.16	-1.88	2.54
Carvalho et al. (2002)	Azores	Σ	57.5	0.20	-1.09	2.82
Perrotta et al. (2005)	NE Mediterranean	Σ	39.7	0.29	-1.40	2.66
	SW Atlantic	Σ	44.2	0.32	-1.38	2.80
Bayhan (2007)	Izmir Bay	Σ	29.8	0.20	-0.36	2.25
		0 <sup>+</sup> <sup>0</sup>	27.1	0.26	-0.48	2.28
		ð	29.6	0.23	-0.39	2.30
Gang et al. (2008)	East Chine and Yellow Sea	Σ	40.4	0.49	-0.90	2.90
This study	Saros Bay	Σ	39.0	0.20	-2.13	2.48
-	-	¢ ₹	37.3	0.22	-1.93	2.49
		ð	41.4	0.17	-2.37	2.46

 $\Sigma$ =All samples; Q=Females; d=Males.

Table 5. Results of earlier studies concerning mortality rates of chub mackerel in different localities

References	Locality	Z	М	F	Е
Castello and Cousseau (1976)	Argentina	0.91	0.33	0.58	-
Serra (1983)	Northern Chile	-	0.30		-
Maxim et al. (1990)	Mauritania	-	0.40	0.38	-
Zhenbin et al. (1991)	Taiwan	1.02	0.63	0.39	-
Mendoza (1993)	Northeastern Venezuela	-	0.58	0.02	-
Carvalho et al. (2002)	Azores	-	0,19	-	-
This study	Saros Bay	0.91	0.34	0.57	0.62

Z=Total mortality rate; M=Natural mortality rate; F=Fishing mortality rate; E=Exploitation rate

**Table 6.** Some of the results of previous studies on spawning period and length at first maturity of *S. japonicus* from different localities

References	Locality	Months	Length at first maturity
Tuggac (1957)	Marmara Sea (Turkey)	April-July	-
Atli (1962)	Black Sea (Turkey)	June-August	-
Mužinić (1979)	Adriatic Sea	April-September	26.0 ( - ) cm
Westhaus-Ekau and Ekau (1982)	Azores	April-June	-
Serra (1983)	Southern Brazil	January-May	30.0 (FL) cm
Martins and Serrano-Gordo (1984)	Portugal	February-April	-
Seckendorff and Zavala-Camin (1985)	Northern Chile	July-December	18.0 (FL) cm
Lorenzo (1992)	Canary Islands	December-March	-
Gluyas-Millán and Quiñonez- Velázquez (1997)	Gulf of California	November-April	19.3 (SL) cm
Carvalho et al. (2002)	Azores	March-August	27.7 (TL) cm
Hwang et al. (2008)	Korea	May	28.8 (FL) cm
Yukami et al. (2009)	East China Sea	February-June	-
Cikeš Keč and Zorica (2012)	Eastern Adriatic Sea	May-August	18.3 (FL) cm
This study	Saros Bay	June-August	18.0 (TL) cm

TL=Total Length; FL=Fork Length; SL=Standard Length.

knowledge on the biology of species, S. japonicus population needs to be investigated much more. For example, further research could be conducted to determine the growth parameters and mortalities as well as the spawning periods, fecundities and lengths at first maturity between different localities according Turkish waters for successful fisheries to management. Possible causes of the differences in life-history parameters between these results to those of previous studies could be attributed to differences in environmental conditions and/or sampling strategy. The data from this study can be used for stock assessment investigations in future.

#### Acknowledgements

The author thanks to Uğur Özekinci, Alkan Öztekin and Cahit Ceviz who assisted in both field work and laboratory.

## References

- Aguayo, M. and Steffens, H. 1986. Edad y crecimiento de *Somber japonicus* del norte de Chile. Invest. Pesq., 33: 61-76.
- Atli, M. 1959. Kolyoz (Scomber colias L.)'un biolojisi hakkında. Hidrobiol. Mecm., 5: 125-143 (in Turkish).
- Avşar, D. 1995. Population parameters of sprat (*Spratus sprattus phalericus* RISSO) from Turkish Black Sea coast. Fish. Res., 21: 437-453. doi: 10.1016/0165-7836(94)00288-8
- Baganel, T.B. and Tesch, F.W. 1978. Age and growth. In: T.B. Bagenal (Ed.), Methods for assessment of fish production in fresh waters. Blackwell Scientific Publications, Oxford: 101-136.
- Bayhan, B. 2007. Growth characteristics of the Chub Mackerel (*Scomber japonicus* Houttuyn, 1782) in Izmir Bay. J. Anim. Vet. Adv., 6(5): 627-634.
- Carvalho, N., Perrotta, R.G. and Isidro, E. 2002. Age, growth and maturity in chub mackerel (*Scomber japonicus* Houttuyn, 1782) from the Azores. Arquipélago Ciências Biológicas e Marinhas., 19: 93-99.
- Castello, J.P. and Cousseau, M.B. 1976. Observaciones sobre la caballa en las temporadas de pesca del período 1969 a 1975 (Pisces, *Scomber japonicus marplatensis*). Physis., 35(91): 195-203.
- Castro, J.J. 1993. Feeding ecology of chub mackerel Scomber japonicus in the Canary Islands area. S. Afr. J. Mar. Sci., 13: 323-328. doi: 10.2989/025776193784287400
- Castro, J.J. and Del Pino, A.S. 1995. Feeding preferences of
- Scomber japonicus in the Canary Islands area. Sci. Mar., 59: 325-333.
- Champagnat, C. 1983. Peche, biologie et dynamique du tassergal (*Pomatomus saltatrix* Linnaeus, 1766) sur les cotes Senegalo-Mauritaniennes. Trav. Doc. Orstom., 168: 1-279.
- Collette, B.B. and Nauen, C.E. 1983. FAO species catalogue. Scombrids of the world. An annotated and illustrated catalogue of tunas, mackerels, bonitos and related species known to date. FAO Fisheries Synopsis no. 125, Rome, 137 pp.
- Cikeš Keč, V. and Zorica, B. 2012. The reproductive traits of *Scomber japonicus* (Houttuyn, 1782) in the Eastern

Adriatic Sea. J. Appl. Ichthyol., 28: 15-21. doi: 10.1111/j.1439.0426.2011.01893.x

- Dawson, W. 1986. La interpretación de las estructuras en otolitos para la estimación de edad y crecimiento de algunos peces pelágicos en el Ecuador. Bol. Cient. Tec., 2: 1-24.
- Ergüden, D., Öztürk, B., Erdoğan, Z.A. and Turan, C. 2009. Morphologic structuring between populations of chub mackerel *Scomber japonicus* in the Black, Marmara, Aegean, and northeastern Mediterranean Seas. Fish. Sci., 75: 129-135. doi: 10.1007/s12562-008-0032-6
- Froese, R. and Binohlan, C. 2000. Empirical relationships to estimate asymptotic length, length at first maturity and length at maximum yield per recruit in fishes, with a simple method to evaluate length frequency data. J. Fish. Biol., 56: 758-773. doi: 10.1111/j.1095-8649.2000.tb00870.x
- Fitch, J.E. 1951. Age composition of the southern California catch of Pacific mackerel 1939-40 through 1950-51. Calif. Dept. Fish Game. Fish. Bull., 83: 1-73.
- Gang, L., Xinjun, C. and Feng, B. 2008. Age and growth of chub mackerel (*Scomber japonicus*) in the East China and Yellow Seas using sectioned otolith samples. J. Ocean Univ. Chin., 7(4): 439-446. doi: 10.1007/s11802-008-0439-9
- Gluyas-Millán, M.G. and Quiñonez-Velázquez, C. 1997. Age, growth, and reproduction of Pacific mackerel *Scomber japonicus* in the Gulf of California. Bull. Mar. Sci., 61(3): 837-847.
- Gonçalves, J.M.S., Bentes, L., Lino, P.G., Ribeiro, J., Canario, A.V.M. and Erzini, K. 1997. Weight-length relationship for selected fish species of the small-scale demersal fisheries of the south and south-west coast of Portugal. Fish. Res., 30: 253-256. doi: 10.1016/S0165-7836(96)00569-3
- Gordoa, A. and Balbina, M. 1997. Age and growth of the sparids *Diplodus vulgaris*, *D. sargus* and *D. annularis* in adult populations and the differences in their juvenile growth patterns in the north-western Mediterranean Sea. Fish. Res., 33: 123-129. doi: 10.1016/S0165-7836(97)00074-X
- Gunderson, D.R. 1993. Surveys of Fisheries Resources. John Wiley, New York, 248 pp.
- Helser, T.E. and Almeida, F.P. 1997. Density-dependent growth and sexual maturity of silver hake in the northwest Atlantic. J. Fish Biol., 51: 607–623. doi: 10.1111/j.1095-8649.1997.tb01516.x
- Hempel, G. 1965. On the importance of larval survival for the population dynamics of marine food fish. Calif. Coop. Oceanic Fish. Investig., 10: 13-23.
- Hwang, S., Kim, J. and Lee, T. 2008. Age, growth, and maturity of Chub Mackerel off Korea. N. Am. J. Fish. Manage., 28(5): 1414-1425. doi: 10.1577/M07-063.1
- İlkyaz, A.T., Metin, G., Soykan, O. and Kınacıgil, H.T. 2010. Age, growth and sexual development of solenette, *Buglossidium luteum* (Risso, 1810), in the central Aegean Sea. J. Appl. Ichthyol., 26: 436-440. doi: 10.1111/j.1439-0426.2009.01382.x
- İşmen, A., Özen, Ö., Altınağaç, U., Özekinci, U. and Ayaz, A. 2007. Weight-length relationships of 63 fish species in Saros Bay, Turkey. J. Appl. Ichthyol., 23: 707-708. doi: 10.1111/j.1439-0426.2007.00872.x
- Jennings, S., Kaiser, M.J. and Reynolds, J.D. 2001. Marine Fisheries Ecology. Blackwell Sci., London, 417 pp.
- Joksimović, A., Regner, S. and Gačić, Z. 2009. Mortality of red mulet (*Mullus barbatus*) on the Montenegrin Shelf (South Adriatic). Arch. Biol. Sci. Belgrade., 61(3):

503-509. doi: 10.2298/ABS0903503J

- Karakulak, F.S., Erk, H. and Bilgin, B. 2006. Length-weight relationships for 47 coastal fish species from the northern Aegean Sea, Turkey. J. Appl. Ichthyol., 22: 274-278. doi: 10.1111/j.1439-0426.2006.00736.x
- Kiparissis, S., Tserpes, G. and Tsimenidis, N. 2000. Aspects on the demography of Chub Mackerel (*Scomber japonicus* Houltuyn, 1782) in the Hellenic Seas. Belg. J. Zool., 130(1): 3-7.
- Knaggs, E.H. and Parrish, R.H. 1973. Maturation and growth of Pacific mackerel *Scomber japonicus* Houttuyn. Calif. Dep. Fish Game., 59: 114-120.
- Krivospitchenko, S.G. 1979. Mackerel (*Scomber japonicus*) of the Saharan littoral region. Meeting of the Ad Hoc Working Group on West African Coastal Pelagic Fish from Mauritania to Liberia (26 gr N to 5 gr N), Dakar (Senegal), 19 Jun 1978, FAO Fisheries Department, Rome: 125-128.
- Krivospitchenko, S.G. 1980. Size structure of the Atlantic mackerel (*Scomber colias*) in the Sahara sub-area of the central East Atlantic, 1975-1978. Ann. Bio. Copenh., 35(1978-80): 215.
- Lorenzo, J.M. 1992. Crecimiento de la caballa Scomber japonicus (Houltuyn, 1782) en aguas del Archipiélago cancario. PhD thesis, Tenerife: University of La Laguna, , 199 pp.
- Lorenzo, J.M., Pajuelo, G.J. and Ramos, A.G. 1995. Growth of the chub mackerel *Scomber japonicus* (Pisces: Scombridae) off the Canary Islands. Sci. Mar., 59(3-4): 287-291.
- Martins, M.M. and Serrano-Gordo, L. 1984. On the comparison of spanish mackerel (*Scomber japonicus* Houltuyn, 1782) from Gorringe Bank and Peniche. ICES, 14 pp.
- Matić-Skoko, S., Kraljević, M., Dulčić, J. and Jardas, I. 2007. Age, growth, maturity, mortality, and yield-perrecruit for annular sea bream (*Diplodus annularis* L.) from the eastern middle Adriatic Sea. J. Appl. Ichthyol. 23: 152-157. doi: 10.1111/j.1439-0426.2006.00816.x
- Maxim, C., Staciu I., Dumitrescu, V., Maximov, V. and Panait, I. 1990. Résultats des recherches rournaines effectuées dans la ZEE de la R.I. Mauritanie pendant l'année 1988. In: Rapport des Groupes de Travail ad hoc sur la sardine et sur les chinchards et les maquereaux das la région nord du COPACE. COPACE/PACE Séries 90/50. FAO, Rome, 372 pp.
- Mendes, B., Fonseca, P. and Campos, A. 2004. Weightlength relationships for 46 fish species of the Portuguese west coast. J. Appl. Ichthyol., 20: 355-361. doi: 10.1111/j.1439-0426.2004.00559.x
- Mendo, J. 1984. Edad, crecimiento y algunos aspectos reproductivos y alimentarios de la caballa Scomber japonicus peruanus. Bol. Inst. Mar Per-Callao., 8: 101-156.
- Mendoza, J.J. 1993. A preliminary biomass budget for the Northeastern Venezuela shelf ecosystem. In: V. Christensen, and D. Pauly (Eds.), Trophic Models of Aquatic Ecosystem. ICLARM Conf. Proc., 26: 285-297
- Monterio, P., Bentes, L., Coelho, R., Correia, C., Gonçalves, M.S., Lino, G.P., Riberio, J. and Erzini, K. 2006. Age and growth, mortality, reproduction and relative yield per recruit of the bogue, *Boops boops* Linne, 1758 (Sparidae), from the Algarve (South of Portugal) longline fishery. J. Appl. Ichthyol., 22: 345-352. doi: 10.1111/j.1439-0426.2006.00756.x

- Moutopoulos, D.K. and Stergiou, K.I. 2002. Length-weight and length-length relationships of fish species from the Aegean Sea (Greece). J. Appl. Ichthyol., 18: 200-203. doi: 10.1046/j.1439-0426.2002.00281.x
- Mužinić, R. 1979. Some observations on the biology of the spanish mackerel (*Scomber japonicus*, Houtt.) in the central Adriatic. Acta Boil., 8: 1-15.
- Nikolsky, G.V. 1963. The ecology of fishes. Academic Press, New York, 352 pp.
- Özaydın, O. and Taşkavak, E. 2006. Length-weight relationships for 47 fish species from Izmir Bay (eastern Aegean Sea, Turkey). Acta Adriat., 47(2): 211-216.
- Özekinci, U., Ayaz, A., Altınağaç, U., Cengiz, Ö. and Öztekin, A. 2009. A hermatophroditic specimen of Chub mackerel *Scomber japonicus* in the Dardanelles, Turkey. J. Anim. Vet. Adv., 8(9): 1798-1799.
- Pauly, D. 1980. On the interrelationship between natural mortality, growth parameters and mean environmental temperature in 175 fish stocks. J. Cons. Explor. Mer., 39: 175-192. doi: 10.1093/icesjms/39.2.175
- Pauly, D. and Munro, J.L. 1984. Once more on growth comparison in fish and invertebrates. ICLARM Fishbyte., 2: 21.
- Perrotta, R.G. 1992. Growth of mackerel (Scomber japonicus Houltuyn, 1782) from the Buenos Airesnorth Patagonia Region (Argentine Sea). Sci. Mar., 56(1): 7-16.
- Perrotta, R.G. and Pertierra, J.P. 1993. Sobre la dinámica poblacional de la caballa en la pesquería de Mar del Palata. Período 1980-19 90. In: G.R. Perrotta (Ed.), Estudio biológico y pesquero de la caballa (Scomber japonicus) INIDEP. Doc. Cient., 2: 31-44.
- Perrotta, R.G., Carvalho, N. and Isidro, E. 2005. Comparative study on growth of Chub Mackerel (*Scomber japonicus* Houltuyn, 1782) from three different region: NW Mediterranean, NE and SW Atlantic. Rev. Invest. Desarr. Pesq., 17: 67-79.
- Petrakis, G. and Stergiou, K.I. 1995. Weight-length relationships for 33 fish species in Greek waters. Fish. Res., 21: 465-469. doi:10.1016/0165-7836(94)0294-7
- Potts, J., Manooch, III. C.S. and Vaughan D.S. 1998. Age and growth of vermillion snapper from the southeastern United States. Trans. Amer. Fish. Soc., 127: 787-795. doi: 10.1577/1548-8659(1998)127< 0787:AAGOVS>2.0.CO;2
- Ricker, W.E. 1969. Effects of size-selective mortality and sampling bias on estimates of growth, mortality, production and yield. J. Fish. Res. Board. Can., 26: 479-541. doi: 10.1139/f69-051
- Ricker, W.E. 1973. Linear regressions in fishery research. J. Fish. Res. Board. Can., 30: 409-434. doi: 10.1139/f73-072
- Ricker, W.E. 1975. Computation and interpretation of biological statistics of fish populations. Bull. Fish. Res. Board. Can., 191: 203-233.
- Saila, S.B., Recksiek, C.W. and Prager, M.H. 1988. Basic fishery Science programs. A compendium of microcomputer programs and manual of operation. Dev. Aquacult. Fish. Sci., 18: 1-230. doi: 10.1002/iroh.19900750115
- Santic, M., Jardas, I. and Pallaoro, A. 2002. Age, growth and mortality rate of horse mackerel *Trachurus trachurus* (L.) living in the eastern Adriatic. Periodicum Biologorum., 104: 165-173.
- Santos, M.N., Gaspar, M.B., Vasconcelos, P. and Monterio, C.C. 2002. Weight-length relationships for 50 selected

fish species of the Algarve coast (southern Portugal). Fish. Res., 59: 289-295. doi: 10.1016/S0165-7836(01)00401-5

- Sarı, E. and Çağatay, M.N. 2001. Distributions of heavy metals in the surface sediments of the Gulf of Saros, NE Aegean Sea. Environ. Intern., 26: 169-173. doi: 10.1016/S0160-4120(00)00097-0
- Seckendorff, R.W. and Zavala-Camin, L.A. 1985. Reproduçao, crescimento e distribuiçao da cavalinha (*Scomber japonicus*) no sudeste e sul do Brasil. Bol. Inst. Pesca Sáo Paulo., 12(2): 1-13.
- Serra, J.R. 1983. Changes in abundance of pelagic resources along the chilean coast. In: G.D. Sharp and J. Csirke (Eds.), Proceedings of the expert consultation to examine change in abundance and species composition of neritic fish resource. San Jose, Costa Rica, 18-19 April. A preparatory meeting for the FAO World conference on fisheries management and development. FAO Fish Rep., 291(2): 255-284.
- Sever, T.M., Bayhan, B., Bilecenoğlu, M. and Mavili, S. 2006. Diet composition of the juvenile chub mackerel (*Scomber japonicus*) in the Aegean Sea (Izmir Bay, Turkey). J. Appl. Ichthyol., 22: 145-148. doi: 10.1111/j.1439-0426.2006.00705.x
- Sinovčić, G., Franičević, M., Zorica B., and Cikeš Keč, V. 2004. Length–weight and length–length relationships for 10 pelagic fish species from the Adriatic Sea (Croatia). J. Appl. Ichthyol., 20: 156-158. doi: 10.1046/j.1439-0426.2003.00519.x
- Soykan, O., İlkyaz, A.T., Metin, G. and Kınacıgil, H.T. 2010. Growth and reproduction of blotched picarel (*Spicara maena* Linnaeus, 1758) in the central Aegean Sea, Turkey. Turk. J. Zool., 34: 453-459. doi: 10.3906/zoo-0903-29
- Sparre, P. and Venema, S.C. 1992. Introduction to tropical fish stock assessment. Manual FAO Fish. Tech. Pap. No: 306/1, Rome, 376 pp.
- Thaker J, Chhaya J, Nuzhat S, Mittal R, Mansuri AP, Kundu R. 1996. Effects of chromium (VI) on some ion-dependent ATPases in gills, kidney and intestine of a coastal teleost *Periophthalmus dipes*. Toxicology, 112: 237–244.
- Trippel, E.A. and Harvey, H.H. 1991. Comparison of methods used to estimate age and length of fishes at sexual maturity using populations of white sucker

(*Catostomus commersoni*). Can. J. Fish. Aquat. Sci., 48: 1446-1495. doi: 10.1139/f91-172

- Trippel, E.A. 1995. Age at maturity as a stress indicator in fisheries. Bioscience, 45: 759-771. doi: 10.2307/ 1312628
- Tuggac, M. 1957. On the biology of the Scomber colias Gmelin. Gen. Fish. Counc. Medit., 4: 145-159.
- TUIK. 2011. Turkish Fishery Statistics 2010, www.tuik.gov.tr, accessed: 14 November 2011.
- Verbost, P.M., Flik, G., Lock, R.A.C and Wendelaar Bonga, S.E. 1988. Cadmium inhibits plasma membrane calcium transport. Journal of Membrane Biology, 102: 97-104.
- Watanabe, T. 1970. Morphology and ecology of early stages of life in japanese common mackerel, *Scomber japonicus* Houttuyn, with special reference to fluctuation of population. Bull. Tokai Reg. Fish. Res. Lab., 62: 1-283.
- Weatherley, A.H. and Gill, H.S. 1987. The biology of fish growth. Academic Press, London, 443 pp.
- Westhaus-Ekau, P. and Ekau, W. 1982. Preliminary report of the investigations on Cavala (*Scomber japonicus*) and Chicharro (*Trachurus picturatus*) at the Department of Oceanography and Fisheries, Horta. Relatório Interno, Departmento de Oceanografía e Pescas, Horta, 24 pp.
- Wong CKC, Wong M.H. 2000. Morphological and biochemical changes in the gills of tilapia (*Oreochromis mossambicus*) to ambient cadmium exposure. Aquatic Toxicology, 48:517–527.
- Wootton, R.J. 1990. Ecology of Teleost Fishes. Chapman and Hall, Upper Saddle River, New Jersey, 404 pp.
- Wootton, R.J. 1998. Ecology of teleost fishes. Kluwer Academic, 2<sup>nd</sup> Edition, London, 387 pp.
- Yukami, R., Ohshimo, S., Yoda, M. and Hiyama, Y. 2009. Estimation of the spawning grounds of chub mackerel *Scomber japonicus* and spotted mackerel *Scomber australasicus* in the East China Sea based on catch statistics and biometric data. Fish. Sci., 75: 167-174. doi: 10.1007/s12562-008-0015-7
- Zhenbin, L., Quanshui, D., Youming, Y. and Gangchuan, H. 1991. Age, growth and mortality of *Prieumatophorus japonicus* in Minnan-Taiwan Bank fishing ground. Minnan-Taiwan Bank fishing grounds upwelling ecosystem study, Taiwan: 661-670.